

Lecture 9: Requirements Modelling

→ A little refresher:

- ♦ What are we modelling?
- ⋄ Requirements; Systems; Systems Thinking

→ Role of Modelling in RE

- ♦ Why modelling is important
- \$ Limitations of modelling

→ Brief overview of modelling languages

→ Modelling principles

- **Abstraction**
- ♦ Decomposition
- Projection
- **♦** Modularity



Refresher: Definitions

Application Domain

Machine Domain

D - domain properties,

R - requirements



C - computers

P - programs

→ Some distinctions:

- bomain Properties things in the application domain that are true whether or not we ever build the proposed system
- Requirements things in the application domain that we wish to be made true by delivering the proposed system
- A specification a description of the behaviours the program must have in order to meet the requirements

→ Two correctness (verification) criteria:

- The Program running on a particular Computer satisfies the Specification
- The Specification, in the context of the given domain properties, satisfies the requirements

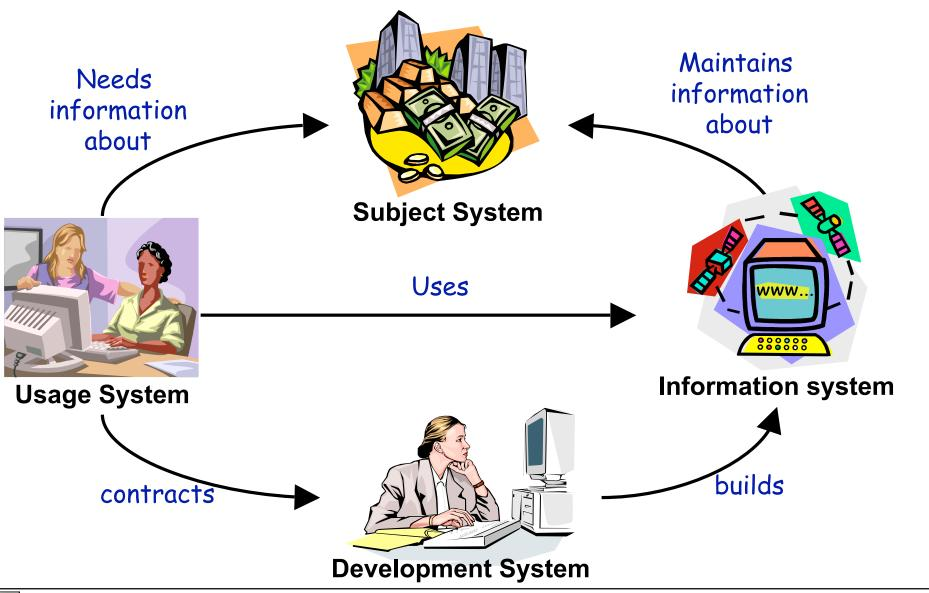
→ Two completeness (validation) criteria:

- ♥ We discovered all the important requirements
- ♥ We discovered all the relevant domain properties



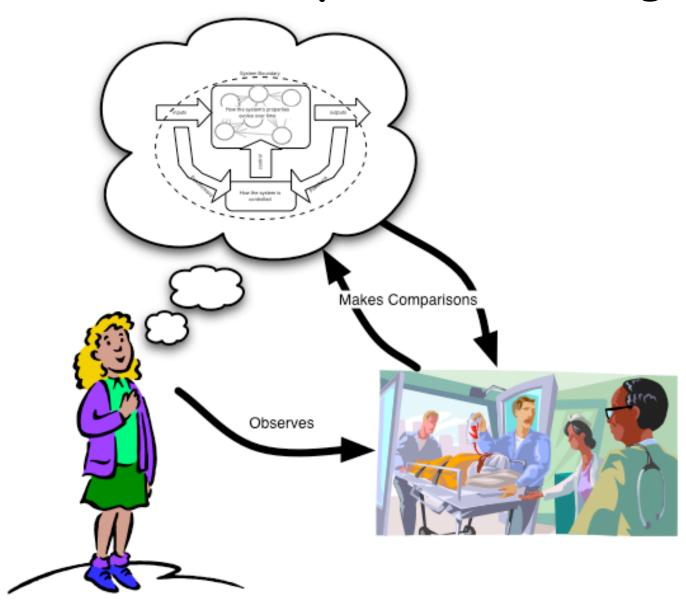
Refresher: Systems to model

Source: Adapted from Loucopoulos & Karakostas, 1995, p73





Refresher: Systems Thinking





Modelling...

→ Modelling can guide elicitation:

- \$\text{It can help you figure out what questions to ask}
- \$\text{It can help to surface hidden requirements}
 - > i.e. does it help you ask the right questions?

→ Modelling can provide a measure of progress:

- \$\top Completeness of the models -> completeness of the elicitation (?)
 - > i.e. if we've filled in all the pieces of the models, are we done?

→ Modelling can help to uncover problems

- \$\text{Inconsistency in the models can reveal interesting things...}
 - > e.g. conflicting or infeasible requirements
 - > e.g. confusion over terminology, scope, etc
 - > e.g. disagreements between stakeholders

→ Modelling can help us check our understanding

- \$\to\$ Reason over the model to understand its consequences
 - > Does it have the properties we expect?
- \$\top Animate the model to help us visualize/validate the requirements



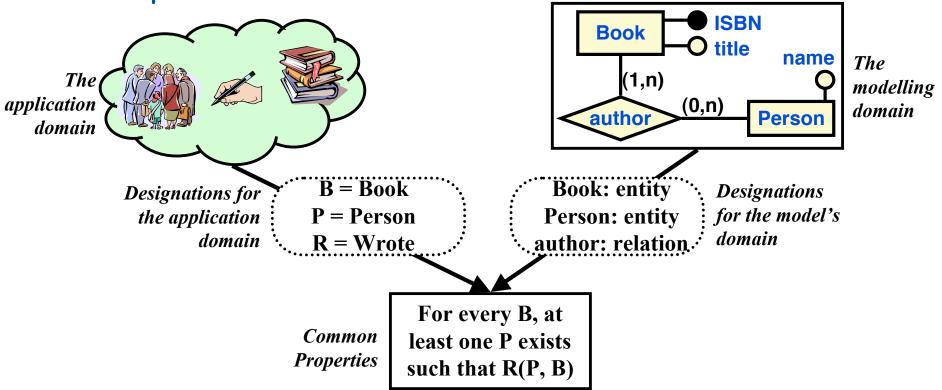
RE involves a lot of modelling

Source: Adapted from Jackson, 1995, p120-122

→ A model is more than just a description

- \$\text{it has its own phenomena, and its own relationships among those phenomena.}
 - > The model is only useful if the model's phenomena correspond in a systematic way to the phenomena of the domain being modelled.

♦ Example:



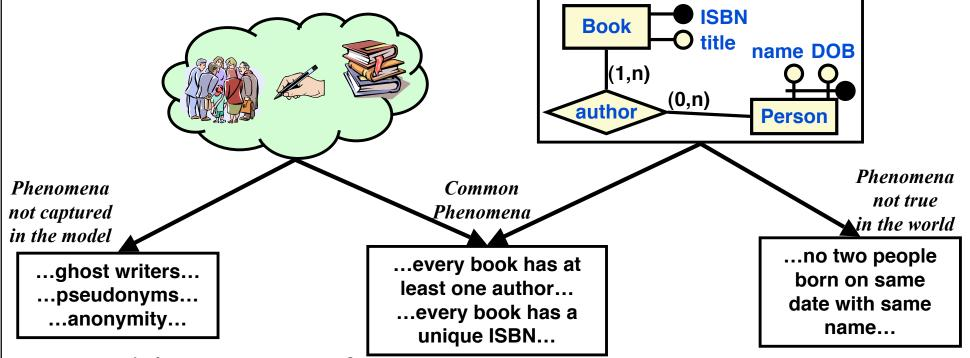


"It's only a model"

Source: Adapted from Jackson, 1995, p124-5

→ There will always be:

- by phenomena in the model that are not present in the application domain
- \$\top \text{phenomena in the application domain that are not in the model}



→ A model is never perfect

- "If the map and the terrain disagree, believe the terrain"
- Perfecting the model is not always a good use of your time...



Choice of modelling notation

Source: Adapted from Loucopoulos & Karakostas, 1995, p72-73

→ natural language

- \$\to\$ extremely expressive and flexible
 - > useful for elicitation, and to annotate models for readability
- by poor at capturing key relationships

→ semi-formal notation

\$\to\$ captures structure and some semantics



- \$\top \can perform (some) reasoning, consistency checking, animation, etc.
 - > E.g. diagrams, tables, structured English, etc.
- which mostly visual for rapid communication with a variety of stakeholders

→ formal notation

- by precise semantics, extensive reasoning possible
 - > Underlying mathematical model (e.g. set theory, FSMs, etc)
- wery detailed models (may be more detailed than we need)
 - > RE formalisms are for conceptual modelling, hence differ from most computer science formalisms



Desiderata for Modelling Notations

Source: Adapted from Loucopoulos & Karakostas, 1995, p77

→ Implementation Independence

does not model data representation, internal organization, etc.

→ Abstraction

extracts essential aspectse.g. things not subject to frequent change

→ Formality

- rich semantic theory

→ Constructability

- can construct pieces of the model to handle complexity and size
- construction should facilitate communication

→ Ease of analysis

ability to analyze for ambiguity, incompleteness, inconsistency

→ Traceability

- \$\to\$ ability to cross-reference elements
- ability to link to design, implementation, etc.

→ Executability

can animate the model, to compare it to reality

→ Minimality

No redundancy of concepts in the modelling scheme

>i.e. no extraneous choices of how to represent something



Survey of Modelling Techniques

→ Modelling Enterprises

- ♥ Organizational structure
- ♦ Tasks & dependencies
- ♦ Agents, roles, intentionality

Organization modelling:

i*, SSM, ISAC

Goal modelling:

KAOS, CREWS

→ Modelling Information & Behaviour

- **♥** Information Structure
- **Behavioral** views
 - > Scenarios and Use Cases
 - > State machine models
 - > Information flow

→ Modelling System Qualities (NFRs)

- \$ All the 'ilities':
 - > Usability, reliability, evolvability, safety, security, performance, interoperability,...

Information modelling:

E-R, Class Diagrams

Structured Analysis:

SADT, SSADM, JSD

Object Oriented Analysis:

OOA, OOSE, OMT, UML

Formal Methods:

SCR, RSML, Z, Larch, VDM

Quality tradeoffs:

QFD, win-win, AHP,

Specific NFRs:

Timed Petri nets (performance)
Task models (usability)

Probabilistic MTTF (reliability)



the Unified Modelling Language (UML)

→ Third generation OO method

- \$\Booch, Rumbaugh & Jacobson are principal authors
 - > Still evolving
 - > Attempt to standardize the proliferation of OO variants
- ♦ Is purely a notation
 - > No modelling method associated with it!
 - > Was intended as a design notation (some features unsuitable for RE)
- \$\to\$ Has become an industry standard
 - > But is primarily owned by IBM/Rational (who sell lots of UML tools and services)

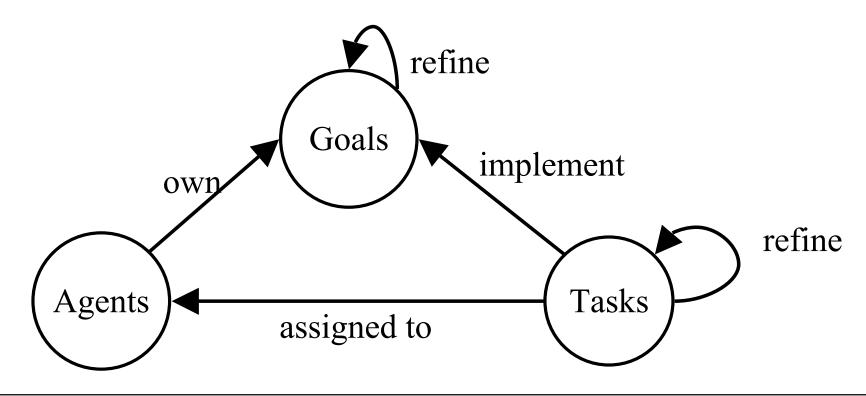
→ Has a standardized meta-model

- ♦ Use case diagrams
- ♦ Class diagrams
- Message sequence charts
- ♦ Activity diagrams
- ♦ State Diagrams
- ♦ Module Diagrams
- ♦ Platform diagrams



Meta-Modelling

- → Can compare modelling schema using meta-models:
 - ♦ What phenomena does each scheme capture?
 - \$\text{What guidance is there for how to elaborate the models?}
 - \$\to\$ What analysis can be performed on the models?
- → Example meta-model:





Modelling principles

→ Facilitate Modification and Reuse

- \$\bigsep\$ Experienced analysts reuse their past experience
 - > they reuse components (of the models they have built in the past)
 - > they reuse structure (of the models they have built in the past)
- \$ Smart analysts plan for the future
 - > they create components in their models that might be reusable
 - > they structure their models to make them easy to modify

→ Helpful ideas:

- **♦** Abstraction
 - > strip away detail to concentrate on the important things
- ♦ Decomposition (Partitioning)
 - > Partition a problem into independent pieces, to study separately
- ♥ Viewpoints (Projection)
 - > Separate different concerns (views) and describe them separately
- **♦** Modularization
 - > Choose structures that are stable over time, to localize change
- **♥** Patterns
 - > Structure of a model that is known to occur in many different applications



Modelling Principle 1: Partitioning

→ Partitioning

\$\top captures aggregation/part-of relationship

→ Example:

- \$\to goal is to develop a spacecraft
- by partition the problem into parts:
 - > guidance and navigation;
 - > data handling;
 - > command and control:
 - > environmental control;
 - > instrumentation;
 - > etc
- ♦ Note: this is not a design, it is a problem decomposition
 - > actual design might have any number of components, with no relation to these sub-problems
- \$\top\ However, the choice of problem decomposition will probably be reflected in the design



Modelling Principle 2: Abstraction

Source: Adapted from Davis, 1990, p48 and Loucopoulos & Karakostas, 1995, p78

→ Abstraction

- \$\to\$ A way of finding similarities between concepts by ignoring some details
- \$\forall \text{Focuses on the general/specific relationship between phenomena
 - > Classification groups entities with a similar role as members of a single class
 - Generalization expresses similarities between different classes in an 'is_a' association

→ Example:

- ⋄ requirement is to handle faults on the spacecraft
- whight group different faults into fault classes

based on location:

- sommunication fault,
 - b processor fault,

♥ etc



based on symptoms:

\$\to\$ no response from device;

\$ self-test failure;

♦ etc...



Modelling Principle 3: Projection

Source: Adapted from Davis, 1990, p48-51

→ Projection:

- \$\to\$ separates aspects of the model into multiple viewpoints
 - > similar to projections used by architects for buildings

→ Example:

- ♦ Need to model the requirements for a spacecraft
- ♦ Model separately:
 - > safety
 - > commandability
 - > fault tolerance
 - > timing and sequencing
 - > Etc...

→ Note:

- Projection and Partitioning are similar:
 - > Partitioning defines a 'part of' relationship
 - > Projection defines a 'view of' relationship
- \$\top \text{Partitioning assumes a the parts are relatively independent

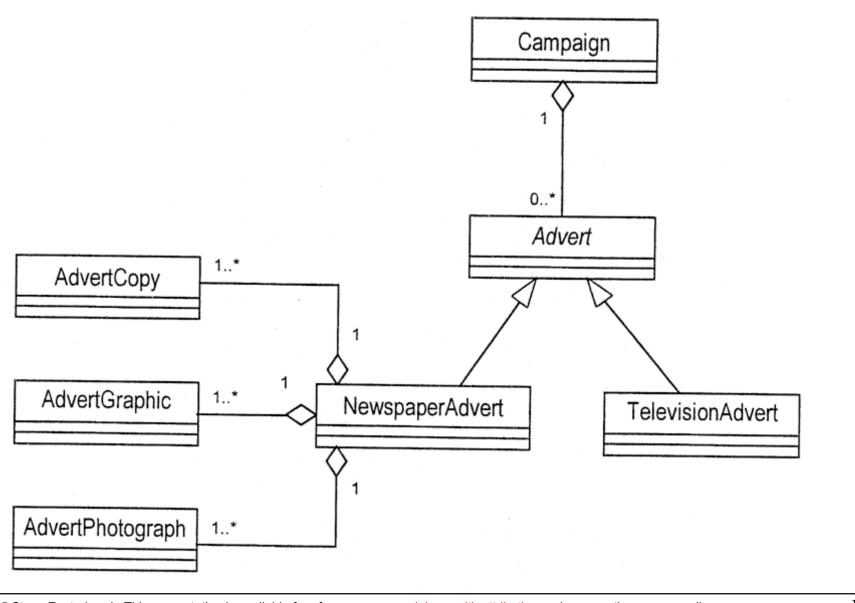


A brief UML example

Source: Adapted from Davis, 1990, p67-68 Generalization Aggregation (an abstraction hierarchy) (a partitioning hierarchy) :patient :patient Name Date of Birth Name physician Date of Birth history physician history 0..1 0..1 1..2 0..2 out-patient :in-patient :heart :kidney :eyes Last visit Natural/artif Natural/artif Natural/artif Room next visit Vision Bed Orig/implant Orig/implant prescriptions Treatments normal bpm number colour food prefs



What is this a model of?





Summary

- → Modelling plays a central role in RE
 - \$\to\$ Allows us to study a problem systematically
 - Allows us to test our understanding
- → Many choices for modelling notation
 - \$\text{In this course, we'll use (and adapt) various UML notations
- → All models are inaccurate (to some extent)
 - ♥ Use successive approximation
 - \$...but know when to stop perfecting the model
 - \$\text{Every model is created for a purpose}
 - \$\to\$ The purpose is not usually expressed in the model
 - \$... So every model needs an explanation